

# **~**#0669**~**

# Evaluation of translucency for a new clear silicone material

OMakoto Takahashi, Takayuki Ueno, Futoshi Fusejima, Tomohiro Kumagai (GC Corporation, Tokyo, Japan)



# A.A.D.R. ANNUAL MEETING LOS ANGELES, CALIF.

When clear silicone material is used as a clear matrix for curing restorative composite resin, there is a possible issue that the composite resin's depth of cure is decreased. This may be due to curing light going through clear silicone materials that are not completely transparent. Also distance between resin and light curing unit is increased resulting in less light energy reaching target. The aim of this study was to evaluate the translucency and effect for depth of cure of a newly developed clear silicone material.

Methods

## <u>Preparation</u>

- 1. Materials
- Three clear silicone materials shown in Table.1 were examined. 2. Fabrication the silicone disk

Objectives

Fill clear silicone material into metal ring (25 mm diameter and 8 mm or 18 mm height) and cure according to instruction from manufacture.

### Property comparison of clear silicone materials

- 3. Total light transmittance (T.T.) and HAZE for the siliconedisk Total light transmittance (T.T) and HAZE for each silicone disk is measured by HAZE METER (NIPPON DENSHOKU, NDH-5000).
- 4. Depth of cure for composite resin through silicone disk Depth of cure testing is based upon "ISO4049:2009 7.10 Depth of cure, Class 2 materials" Composite resin (GC Corp., G-aenial Universal Flo A3) was filld into the stainless steel mold. Silicone disk is put on the stainless steel mold. Irradiated curing light thourgh silicone disk and measure depth of cure through silicone disk. (N=5) (Fig.2) Results were statistically analyzed. (ANOVA, Tukey's p<0.05)
- 5. Light intensity of transmitted light throurgh silicone disk Light intensity of transmitted curing light (GC Corp., G-Light Prima, 1200mW/cm2, 10 seconds mode) through each silicone disk was measured by light intensity meter (MELLES GRIOT, 30W BROADBAND POWER/ENERGY METER). (N=5) Results were statistically analyzed. (ANOVA, Tukey's p<0.05)

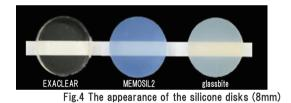
## Analysis of light transmission characteristics of EXACLEAR

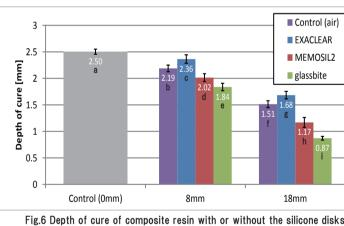
- 6. Visualize transmitted light distribution on cured composite resin Composite resin (GC Corp., G-aenial Universal Flo A3) was filled into metal ring (24mm diameter and 8mm height) and cured by curing unit (GC Corp., G-Light Prima, 1200mW/cm2, for 10 seconds) through silicone disk. Curing condition [distance between curing unit and surface of composite resin :0mm, 8mm air, 8mm EXACLEAR]
- Shape of cured composite resin was measured by 3D Measurement Macroscope (KEYENCE, VR-3100). (Fig.3)

#### 🖉 🖉 🖉

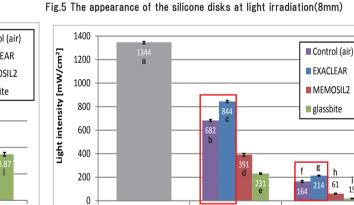
## Results1 "Comparing of clear silicone materials"

- Value of T.T of EXACLEAR is higher than other 2 materials, and Value of HAZE of EXACLEAR is lower than other 2materials, because EXACLEAR does not contain the component that influences refraction of the light.(Table.2)
- •EXACLEAR has higher transparency and at visual observation, transmitted light through the silicone disk was straight without spreading.(Fig.4,5)





Same superscript means no significant different (P<0.05)



MEMOSIL2

Fig.7 Light intensity with or without silicone disks Same superscript means no significant different (P<0.05)

8mm

•Results were shown EXACLEAR has higher permeability of the curing light and made deeper depth of cure of composite resin.(Fig.6.7) •There was a strong correlation between light intensity and depth of cure. (R<sup>2</sup>=0.9764)

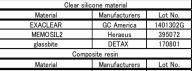
# Results2 "Light transmission characteristics of EXACLEAR"

The light reaching light intensity meter through EXACLEAR silicone disk was stronger than without silicone disk. (Air) (Fig.7 red frame)



Fig.8 The shape of cured composite resin with EXACLEAR, air or none





G-aenial Universal Flo A3 GC America 1412251 Light curing unit




Fig.2 Methods of measuring depth of cure (based on ISO4049:2009)



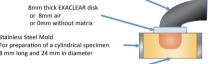


Fig.3 Scheme to visualize transmitted light distribution on cured composite resin

MEMOSIL2

18mm

31.17

57.3

glassbite

8mm

58.36

36.65

glassbite

18mm

19

18mm

24.96

84.2

8mm

54.5

60.02

Table.2 Values of T.T and HAZE of silicone materials

18mm

89.15

17.87

EXACLEAR

8mm

92.42

6.05

Silicone disk thickness

T.T

HAZE

EXACLEAR

This suggests that EXACLEAR has a property to transfer produced light without weakening.

On cured composite resin with 8mm air, shape was wider and thinner than control. (Flg.9) •On cured composite resin with 8mm EXACLEAR. shape was thick and narrow which is similar to control. (Flg.9)

Larger difference of refractive index between medium makes for larger refraction of transmitted light. →Refractive index difference compared with glass fiber of curing unit. Air > EXACLEAR (Table.3)

An expansion of light is reduced with transferring light through EXACLEAR.

→Even if distance unchanged.

it efficiently deliver curing light to composit resin. (Fig.10)

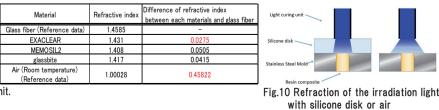
•EXACLEAR worked like extension of the glass fiber of curing unit.

# Control (0mm) 8mm EXACLEAR 8mm air

Control (0mm)

Fig.9 The result of measuring shape of cured composite resin with EXACLEAR, air or none

#### Table.3 Refractive index of materials



# Conclusions

Based on this study, 1.EXACLEAR is the more transparent of those tested. 2.EXACLEAR works like the extention of the fiber rod of light curing unit. 3.Diffusion of light through EXACLEAR was smaller, and amount of light reaching composite resin was larger. 4.EXACLEAR is suitable as clear matrix material for curing restorative composite resins.